Influence of Zn and K Sprays on Fruit and Pulp Growth in Olive (*Olea europaea* L. cv. 'Amygdalifolia')

S. RAMEZANI^{1*} and A. SHEKAFANDEH^{1**}

¹ Department of Horticultural Science, College of Agriculture, Shiraz University, Shiraz, I.R. Iran

ABSTRACT- This study was carried out on olive trees cv. Amygdalifolia, to investigate the effect of spraying potassium nitrate, KNO₃, and zinc sulfate, ZnSO₄, on the fruit weight, dimension and volume. The plants were sprayed with 0, 0.5, 1.0 and 1.5% KNO₃ and 0, 0.25, 0.50 and 0.75% ZnSO₄ and their combinations in August about halfway through the fruit growth period. The highest fruit weight was observed using 0.5% ZnSO₄ + 0.5% KNO₃. Fruit length and diameter were affected significantly using different ZnSO₄ concentrations especially in combination with KNO₃. The fruit, pulp and pulp/pit volume increased by increasing ZnSO₄ concentrations. The highest fruit, pulp and pulp/pit volume increased the importance of an appropriate fertilization management, particularly for table olives, in which fruit size, and pulp/pit ratio are important characteristics.

Keywords: Fruit dimension, KNO₃, Olive, ZnSO₄

INTRODUCTION

Olive fruit is a drupe composed of three distinct tissues: the thin protective exocarp, the fleshy mesocarp (pulp) and the stony endocarp (10). The last section contains the seed. These three fruit components follow distinctive growth periods (1). The mesocarp is the edible portion of table olives and the tissue is where oil is accumulated. A high mesocarp/endocarp (pulp/pit) ratio is considered desirable, particularly for table olives (6). Also, in the case of pitted table olives, it makes pit removal easier, reducing processing costs. Potential cultural management to improve the pulp/pit ratio is complex; as the growth and development of these two tissues are closely interrelated due to their common origin in the ovary pericarp and their overlapping activity as competing sinks (17). Although the olive is able to grow on very poor soil conditions with relatively low nutrient content, for regular and high production it demands basic nutrients just like other fruit species.

^{*} Former Graduate Student and Associate Professor, respectively

^{**} Corresponding Author

Ramezani & Shekafandeh

Many previous investigations have demonstrated the effect of irrigation on final olive fruit size and a high pulp/pit ratio (2, 11, 14, 15). However, according to our knowledge, there are few studies on the effect of nutrients on mesocarp and endocarp growth. Morales-Sillero et al. (15) reported that fruit fresh and dry weight, longitudinal and equatorial diameters, and the pulp/pit ratio were increased by using macro elements (N-P-K) in irrigation water. Lavee (12) indicated that N deficiency may lead to a decrease in both fruit set and size, while B deficiency may alter fruit shape because of modified lignification of the mesocarp. Also, K deficiency may cause a decreased in fruit size, particularly in conditions of low availability of soil water (5).

Rapoport et al. (2004) suggested that endocarp growth had a higher sink priority than mesocarp growth in 'Leccino' olive trees. The irrigation regime may affect both the absolute and relative growth of mesocarp and endocarp, as well as the timing of development of those two tissues (7, 8, 11, 13, 16). Ramezani and Shekafandeh (19) reported that zinc sulfate had positive effects on fruit characteristics in terms of fruit weight and fruit dimensions of 'Shengeh' olive cultivar.

This study was conducted to elucidate the effect of different nutrient sprays on fruit growth and pulp/pit ratio of 'Amygdalifolia' cultivar. For identification of the exact stage and time of nutrient spraying, the fruit growth pattern has been determined.

MATERIALS AND METHODS

This research was conducted on 11-year-old olive trees (*Olea europaea* L. cv. Amygdalifolia) grown in sandy, clay, loam soil with the following properties: 55% sand, 30% clay and 15% silt, pH = 7.8 and EC = 1.4 ds m⁻¹. The trees spacing was set to 5 m × 5 m apart under a drip irrigation system in the Olive Research Station of Kazerun located in Fars province of Iran. Kazerun, as a center of olive production, is located at the west of Shiraz between 29° 49′ latitude and 51° 37′ altitude with an average annual rainfall of 350 mm. The minimum and maximum temperature reaches -3°C and 43°C in winter and summer respectively (http://www.weather.ir). The trees were subjected to the same cultural practices.

A factorial experiment 4×4 was arranged in a randomized complete block design. Treatments were four levels of KNO₃ (0, 0.5, 1.0 and 1.5 %) and four levels of ZnSO₄ (0, 0.25, 0.50 and 0.75%) with four replications. Each block contained 4 trees. A total of 16 trees and 4 branches per trees were sprayed. Fifty olive fruits of the 'Amygdalifolia' cultivar were harvested every two weeks from fruit set till ripening and their dimension were measured to study the pattern of fruit growth. Based on the fruit growth curve, time of sprays were determined. The treatments were applied as foliar spray during second (PS75) and third stages (PS81) (PS75 is a phonological stage in olive growth and development in which pit hardening is completed, and PS81 is the beginning of fruit coloring stage) of olive fruit development (23).

The control treatments were sprayed with water. The similar four branches of every tree in different directions received the spraying solution until the run-off. A rate of 1 ml^{-1} of Rica (commercial detergent) was used as a wetting agent.

A sample of 20 fruits/branch were randomly taken at harvest time to determine fruit weight, flesh and pit weight, fruit and pit length and diameter and fruit volume. The volume of fruit was measured by calculating changes of water volume with and without fruit in a graduated cylinder. Data were analyzed for significant differences using a factorial analysis of variance, using statistical package for social sciences (SPSS Inc., Chicago, USA, 2002; http://www.spss.com). The means were compared using the Tukey test at a probability of 5%.

RESULTS AND DISCUSSION

Fruit growth curve

The fruit growth curve based on fruit dimensions (length and diameter) is shown in Fig.1. The results indicated that olive like other stone fruits had a double sigmoid growth curve. In stage I, which took 45 days (6 weeks) fruits showed rapid growth and the lignification of pit started.

In stage II, which took 75 days (11 weeks) the growth was almost stable with a little increase in fruit length and diameter. In stage III, which took 56 days (8 weeks) the fruit showed rapid growth which coincided with changes in fruit color. Therefore, the two times which were selected for nutrient sprays were in August, about 12 weeks after fruit set in which pit hardening was completed (PS75) and in September, about 16 weeks after fruit set in which the fruits started rapid growth at the beginning of fruit coloring (PS81).

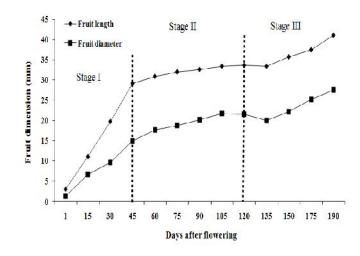


Fig. 1. Fruit growth curve based on fruit length and diameter of 'Amygdalifolia' olive cultivar

Fruit weight (g)

All concentrations of ZnSO₄ increased the fruit weight compared with the control (Fig.2). The fruit weight significantly decreased using 0.5 and 1 % and increased with 1.5 % KNO₃ which was not significantly different in comparison with the control. There was a significant interaction between the ZnSO₄ and KNO₃ concentrations. An increase in the fruit weight was observed, when 0.5% Zn SO₄ and 0.5% KNO₃ were sprayed (Fig 2).

Fruit pulp and pit weight and pulp/ pit ratio

Application of different zinc sulfate concentrations increased fruit pulp weight and pulp/pit ratio compared with the control (Table 1). Pit weight was influenced by

different treatments. The highest pit weight (1.57 g) was obtained with 0.5% ZnSO₄ which was significantly higher than the control (1.26 g). The lowest pit weight was obtained from trees treated with 0.25% ZnSO₄ and 1.5% KNO₃ which was not significantly different from the control (1.26 g). The highest pulp/pit ratio (6.11g) was observed using 0.5% ZnSO₄ in combination with 1% KNO₃ which was significantly higher than the control (4.46 g).

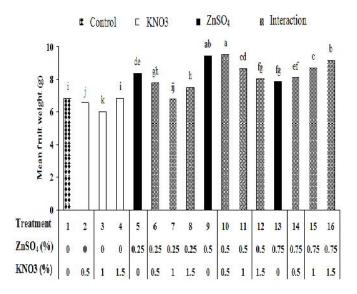


Fig. 2. Effect of different levels of zinc sulfate and potassium nitrate on mean fruit weight (g) of olive 'Amygdalifolia' cultivar. Columns with the same letters are not significantly different for p = 0.05 (Tukey's multiple test)

Treatment mixing (%)		Mean pulp	Mean it Weight (g)	Pulp/pit
ZnSO ₄ and KNO ₃		weight (g)	Weight (g)	weight
0	0	5.62 h [†]	1.26b-e	4.46 ef
0	0.5	5.22 i	1.34 bcd	3.92 f
0	1.0	4.87 j	1.14 de	4.32 ef
0	1.5	5.62 h	1.26 b-e	4.46 ef
0.25	0	7.00 d	1.33 bcd	5.28 bcd
0.25	0.5	6.54 fg	1.24 cde	5.28 bcd
0.25	1.0	5.57 h	1.25 b-е	4.47 ef
0.25	1.5	6.41 g	1.10 e	5.83 ab
0.50	0	7.86 b	1.57 a	5.02 cde
0.50	0.5	8.07a	1.46 ab	5.55 a-d
0.50	1.0	7.42 c	1.22 cde	6.107 a
0.50	1.5	6.73 e	1.33 bcd	5.08 b-e
0.75	0	6.67 ef	1.20 cde	5.58 a-d
0.75	0.5	6.76 e	1.36abc	4.97 de
0.75	1.0	7.42 c	1.29 b-e	5.77 abc
0.75	1.5	7.79 b	1.40 abc	5.589 a-d

Table 1. Effect of Zinc sulfate and potassium nitrate on olive pulp and pit growth

Means followed by the same letters within the column are not significantly different at p = 0.05 (Tukey's multiple test)

Fruit dimension

Effect of Zn, K and their interactions on fruit dimensions (length and diameter) are shown in Table 2. Fruit length and diameter were affected significantly using ZnSO₄ concentration especially in combination with KNO₃. No significant differences were found in fruit and pit diameter using different levels of KNO₃. Application of zinc sulfate increased fruit and pit length. The highest fruit and pit length were obtained with the 0.75% ZnSO₄ + 1.5% KNO₃ treatment (48.76 and 26.50 mm/fruit, respectively). Also, higher fruit and pit diameter were obtained with 1% KNO₃. Maximum amounts of fruit and pit L/D were produced by using 0.5% ZnSO₄ in combination with 0.5% KNO₃.

Treath mixing	g (%)	Mean fruit	Mean fruit D**	L/D fruit	Mean pit L (mm)	Mean pit D (mm)	L/D pit	
ZnSO ₄ an		L* (mm)	(mm)					
0	0	43.61 abc [†]	19.11 ab	2.28 cde	23.70 abc	10.50 ab	2.26 cde	
0	0.5	45.26 ab	18.38 bc	2.46 abc	24.60 ab	10.10 bc	2.44 abc	
0	1.0	41.40 bc	20.02 a	2.07 de	22.50 bc	11.00 a	2.05 de	
0	1.5	39.01 c	19.11 ab	2.04 e	21.20 d	10.50 ab	2.02 e	
0.25	0	44.90 abc	18.56 abc	2.42 bcd	24.40 abc	10.20 abc	2.39 bcd	
0.25	0.5	46.00 ab	18.20 bc	2.53 abc	25.00 ab	10.00 bc	2.50 abc	
0.25	1.0	44.62 abc	19.11 ab	2.33 bcde	24.25 abc	10.50 ab	2.31 bcde	
0.25	1.5	46.00 ab	17.29 c	2.66 ab	25.00 ab	9.50 c	17.29 c	
0.50	0	47.84 a	19.11 ab	2.50 abc	26.00 a	10.50 ab	2.48 abc	
0.50	0.5	48.21 a	17.29 c	2.79 a	26.20 a	9.50 c	2.76 a	
0.50	1.0	45.08 ab	18.20 bc	2.48 abc	24.50 ab	10.00 bc	2.45 abc	
0.50	1.5	45.63 ab	18.38 bc	2.48 abc	24.80 ab	10.00 bc	2.15 abc 2.46 abc	
0.75	0	45.08 ab	18.38 bc	2.45 abc	24.50 ab	10.10 bc	2.43 abc	
0.75	0.5	47.47 a	18.75 abc	2.53 abc	25.80 a	10.30 abc	2.50 abc	
0.75	1.0	47.84 a	18.56 abc	2.58 abc	26.00 a	10.20 abc	2.55 abc	
0.75	1.5	48.76 a	18.20 bc	2.68 ab	26.50 a	10.00 bc	2.65 ab	

 Table 2. Effect of potassium nitrate and zinc sulfate sprays on fruit dimension of 'Amygdalifolia' olive trees

[†]Means followed by the same letters within the column are not significantly different at p = 0.05 (Tukey's multiple test) *L: length, **D: diameter

Fruit volume

The volume of 'Amygdalifolia' fruits ranged from 2.6 to 4.0 cm³ (Fig. 3). All concentrations of KNO₃ treatments did not significantly affect fruit, pulp, pit volume and pulp/pit ratio, although 1% KNO₃ increased this ratio. The fruit, pulp and pulp/pit volume increased with the increase of zinc sulfate concentration (0.0, 0.25, 0.50 and 0.75%). A significant interaction between zinc sulfate and potassium nitrate concentrations was observed for fruit volume. The greatest increase in fruit, pulp and pulp/pit ratio occurred when 0.5% ZnSo₄ + 0.5% KNO₃ was applied (4, 3.52 cm³ and 0.292, respectively) (Table 3).

Ramezani & Shekafandeh

Our study indicates that applied nutrients have a large influence on olive tree growth and fruit production including fruit size, and fruit shape. The application of nutrients by spray method improved the weight of fruit, pulp, pit and pulp/pit ratio per tree (Table 1). Also our findings are consistent with those reported by Ramezani and Shekafandeh (18) on Shengeh olive. Also, our results are in corroboration with those of Toplu et al. (26) who reported that fertilization increased the fruit size.

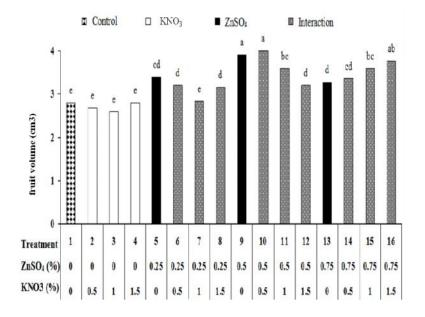


Fig. 3. Effect of different levels of Zinc sulfate and potassium nitrate on Mean fruit volume (cm³) of olive 'Amygdalifolia' cultivar. Columns with the same letters are not significantly different at p = 0.05 (Tukey's multiple test)

Treatments mixing (%)		Pulp	Pit	Pulp/pit	
ZnSO ₄ and KNO ₃		volume (cm ³)	volume (cm ³)	volume	
0	0	2.32 e [†]	0.48 ab	0.195 bc	
0	0.5	2.20e	0.48ab	0.182c	
0	1.0	2.20 e	0.40 b	0.227 abc	
0	1.5	2.32 e	0.48 ab	0.195 bc	
0.25	0	2.96 cd	0.44 ab	0.270 ab	
0.25	0.5	2.76 d	0.44 ab	0.252 abc	
0.25	1.0	2.39 e	0.45 ab	0.212 abc	
0.25	1.5	2.76 d	0.40 b	0.287 a	
0.50	0	3.40 ab	0.52 a	0.265 ab	
0.50	0.5	3.52 a	0.48 ab	0.292 a	
0.50	1.0	3.16 bc	0.44 ab	0.287 a	
0.50	1.5	2.76 d	0.44 ab	0.252 abc	
0.75	0	2.84 d	0.44 ab	0.260 abc	
0.75	0.5	2.92 cd	0.44 ab	0.270 ab	
0.75	1.0	3.16 bc	0.44 ab	0.287 a	
0.75	1.5	3.28 ab	0.48 ab	0.272 ab	

 Table 3. Effect of potassium nitrate and zinc sulfate sprays on fruit volume of 'Amygdalifolia' olive trees

[†]Means followed by the same letters within the column are not significantly different at p = 0.05 (Tukey's multiple test)

The enhancement of fruit characteristics such as weight, dimensions (length and diameter) and volume are due to different roles of zinc and potassium in plant physiological processes. Applying zinc to the trees improved fruit quality by enhancing the formation and translocation of carbohydrates and carbohydrate enzymes (27). Our results show that KNO₃ alone had no significant effect on fruit weight, but in combination with ZnSO₄ they resulted in highest fruit weight. Thus, K has positive interaction with Zn. The role of K in an increasing yield can be attributed to its function in plants which include cation transport across membranes, water economy, energy metabolism and enzyme activation on exchange rate and nitrogen activity as well as enhanced carbohydrate movement from the shoot to storage organs (fruits) (4). Zinc has key roles in chlorophyll, protein and DNA synthesis in plants. Zinc effect in photosynthesis may be due to change in structure of chloroplasts, photosynthesis electron transport systems, CO₂ fixation and an increase in chlorophyll content (4). Therefore, we can conclude that zinc sulfate increased fruit weight by influencing photosynthesis enzymes (Carbonic anhydrases, RuBisCO, Super oxide dismutases, Alcohol dehydrogenises, Carboxypeptidase A, Glutamate dehydrogenase, Aldolase and ALA dehydrogenase) causing the increase in carbohydrates.

Fruit pulp contains water, oil, carbohydrates, minerals, vitamins, protein, fibers and pigments. The favorite ratio of pulp/pit weight in processing olives was 5:1 (9). Having high effects on pulp and low effects on pit weights, ZnSO₄ and KNO₃ caused increases in the pulp/pit weight ratio. Also, zinc sulfate had a low effect on pit weight, which is a favorible trait. Our results showed that by using mineral nutrients, a higher rate of pulp/pit ratio (6:1) which is more than the desirable ratio (5:1) is achieved. Therefore, the use of nutrients is suggested for the improvement of fruit shape for processing purposes.

The lower effect of potassium nitrate as compared to zinc sulfate on fruit growth was dependent on more factors. Factors such as leaf age, salt types and concentrations, number of foliar applications, water stress or nutritional status of the tree have been observed to influence the foliar K uptake in fruit trees species (25). Cuticular penetration of K salts is a physical process depending on the relative humidity and the point of deliquescence of each K salt, which is the humidity over a saturated salt solution containing solid salt (24). Previous experiments on olives showed that absorption of foliar applied K by leaves is restricted by water stress or K deficiency (21, 22). Dikmelik *et al* (3) state that using potassium nitrate during second and third stages of olive fruit growth have best results on fruit size. Also, Razzaquea and Hanafib (20) report an increase in the length and diameter of pineapple fruit by using K₂O. Our results are in agreement with these studies.

The results indicated that pit volume changes were not similar to fruit and pulp volume variation patterns and pit volume variation was more limited during the growth period. The pit is lignificate in the second stage of fruit growth and has its maximum size. Hence, nutrient treatments had no significant effect on pit growth. Increased fruit volume was caused by the enlargement of pulp volume.

CONCLUSION

In summary, our results emphasize the importance of appropriate fertilization management in irrigated olive orchards, particularly for table olives, in which fruit size, pulp/pit ratio and pulp quantity are important characteristics. Therefore, for increasing fruit yield, application of 0.5% zinc sulfate + 0.5% potassium nitrate is suggested during second and third stages of fruit growth.

ACKNOWLEDGMENT

The authors would like to thank the Olive Research Station of Kazerun, Iran and M.R. Taslimpour (MSc) for providing trees and practical assistance. This work was supported by Shiraz University.

REFERENCES

- 1. Connor, D. J. and E. Fereres 2005. The physiology of adaptation and yield expression in olive, Hortic. Rev. 31: 155–229.
- D'Andria, R., A. Lavini, G. Morelli, M. Patumi, S. Terenziani, D. Calandrelli, and F. Fragnito. 2004. Effect of water regimes on five pickling and double aptitude olive cultivars (*Olea europaea* L.). J. Hortic. Sci. Biotechnol. 79: 18-25.
- Dikmelik, U., G, Puskulcu, M. Altug and M. E. T. Rget. 1999. The effect of KNO₃ application on the yield and fruit quality of olive, <u>In:</u> Anaç D., and P. Martin-Prével (*eds.*), Improved Crop Quality by Nutrient Management, Springer, Netherlands, pp. 77-80.
- Fageria, N. K. 2009. The use of nutrients in crop plants. Boca Raton, FL. CRC Press. USA, pp. 430.
- Fernandez-Escobar, R. 2007. Fertilizacion. <u>In:</u> Barranco D., R., Ferna'ndez-Escobar and Rallo L. (*eds.*), El cultivo del olivo. Mundi-prensa, Madrid. pp. 299–336
- 6. Garrido-Fernandez-Diez, A., M. J. Fernandez-Diez and M.R. Adams. 1997. Table Olives. Production and Processing, Ed. Chapman & Hall, London, UK, pp. 495.
- Grattan, S. R., M. J. Berenguer, J.H. Connell, V. S. Polito and P. M. Vossen. 2006. Olive oil production as influenced by different quantities of applied water. Agric. Water Manage. 85: 133-140.
- 8. Inglese, P., P. Barone and G. Gullo. 1996. The effect of complementary irrigation on fruit growth, ripening pattern and oil characteristics of olive (*Olea europaea* L.) cv. Carolea, J. Hortic. Sci. 71: 257-263.
- 9. Kailis, S., D. Harris. 2007. Producing Table Olives, CSIRO Publi., Australia, pp. 344.
- 10. King, J. R. 1938. Morphological development of the fruit of the olive. Hilgardia 11: 437-458.
- Lavee, S., M. Nashef, M. Wodner and H. Harshemesh. 1990. The effect of complementary irrigation added to old olive trees (*Olea europaea* L.) cv 'Souri' on fruits characteristics, yield and oil production. Adv. Hortic. Sci. 4:135-138.
- 12. Lavee, S. 1986. Olive, *In:* Monseline S. P. (*ed.*), Handbook of Fruit Set and Development, CRC Press, Inc., Florida, USA. 568p.

- 13. Melgar, J. C., Y. Mohamed, C, Navarro, M. A. Parra, M. Benlloch and R. Fernandez-Escobar. 2008. Long-term growth and yield responses of olive trees to different irrigation regimes. Agric. Water Manage. 95: 968-972.
- 14. Michelakis, N., E. Vouyoukalou and G. Clapaki. 1995. Plant growth and yield response of olive tree cv Kalamon, for different levels of soil water potential and methods of irrigation. Adv. Hortic. Sci. 9: 136-139.
- 15. Morales-Sillero, A., H. Rapoport, J. E. Fernandez and A. Troncoso. 2008. Olive fruit pulp and pit growth under differing nutrient supply. Sci. Hortic. 117: 182-184.
- Patumi, M., R. d'Andriab, V. Marsilioc, G. Fontanazzaa, G. Morellib and B. Lanzac. 2002. Olive and olive oil quality after intensive monoclone olive growing (*Olea europaea* L., cv. Kalamata) in different irrigation regimes. Food Chem. 77: 27-34.
- 17. Rallo, P. and H. F. Rapoport. 2001. Early growth and development of the olive fruit mesocarp. J. Hortic. Sci. Biotechnol. 76: 408-412.
- Ramezani, S. and A. Shekafandeh. 2009. Roles of gibberellic acid and zinc sulphate in increasing size and weight of olive fruit. Afr. J. Biotechnol. 8: 6791-6794.
- 19. Rapoport, H. F., G. Costagli and R. Gucci. 2004. The effect of water deficit during early fruit development on olive fruit morphogenesis. J. Amer. Soc. Hortic. Sci. 129: 121-127.
- 20. Razzaquea, A. H. M. and M. M. Hanafib. 2001. Effect of potassium on growth, yield and quality of pineapple in tropical peat. Fruit 56: 45-49.
- 21. Restrepo-Diaz, H., M. Benlloch, C. Navarro, and R. Fernandez-Escobar. 2008. Potassium fertilization of rainfed olive orchards. Sci. Hortic. 116: 399-403.
- 22. Restrepo-Diaz, H., M. Benlloch, and R. Fernandez-Escobar. 2008. Plant water stress and K⁺ starvation reduce absorption of foliar applied K⁺ by olive leaves. Sci. Hortic. 116: 409-413.
- Sanz-Cortes, F., J. Martinez-Calvo, M. L. Badenes, H. Bleiholder, H. Hack, G. Lacer and U. Meier. 2002. Phenological growth stages of olive trees (*Olea europaea* L.). Ann. Appl. Biol. 140: 151-157.
- 24. Schonherr, J. and M. Luber. 2001. Cuticular penetration of potassium salts: effects of humidity, anions, and temperature. Plant Soil 236: 117–122.
- 25. Swietlik, D. and M. Faust. 1984. Foliar nutrition of fruit crops. Hortic. Rev. 6: 287-355.
- Toplu, C., D. Onder, S. Onder and E. Yildiz. 2009. Determination of fruit and oil characteristics of olive (*Olea europaea* L. cv. 'Gemlik') in different irrigation and fertilization regimes. Afr. J. Agri. Res. 4: 649-658.
- Yogeratnam, N. and D.W.P. Greenham. 1982. The application of foliar sprays containing N, Mg, Zn and B to apple trees. I. Effect on fruit set and cropping. J. Hortic. Sci. 57: 151-154.

اثرات روی و پتاسیم بر رشد و گوشت میوه زیتون (.Olea europaea L)

صدراله رمضانی^{۱*} و اختر شکافنده^{۱**}

۱ بخش علوم باغبانی دانشکده کشاورزی دانشگاه شیراز، شیراز ، جمهوری اسلامی ایران

چکیده- این پزوهش روی درختان زیتون رقم ^۲آمیگدالیفولیا[٬] برای بررسی اثر محلول پاشی نیترات پتاسیم و سولفات روی بر ویژه گی های وزن، ابعاد و حجم میوه انجام شد. درختان با غلظت های صفر، ۵/۰، ۱ و ۱/۵ ٪ نیترات پتاسیم و صفر، ۲۵/۰، ۲۵/۰، ۲۵/۰ ٪ سولفات روی و ترکیبی از آنها در ماه مرداد زمانی که میوه ها در اواسط دوره رشد خود بودند محلول پاشی شدند. بیشترین وزن میوه در کاربرد ۱/۰٪ سولفات روی و ۱/۰٪ نیترات پتاسیم مشاهده شد. طول و قطر میوه بطور معنی داری تحت تاثیر سوالفات روی بویژه در ترکیب با نیترات پتاسیم قرار گرفتند. حجم میوه، حجم گوشت میوه و نسبت حجم گوشت به هسته با افزایش غلظت سولفات روی (۲۵/۰،۱/۰،۱۰،۱۰۰) افزایش یافت. هم چنین بیشترین حجم میوه، حجم گوشت میوه و نسبت حجم گوشت به هسته در غلظت ۱/۰٪ سولفات روی و ۱/۰٪ نیترات پتاسیم بدست آمد. نتایج بدست آمده تاکید بر اهمیت یک مدیریت کودی مناسب بویژه در زیتون کنسروی که در آن اندازه میوه و نسبت گوشت به هسته حائز اهمیت است دارد.

واژه های کلیدی: اندازه میوه، زیتون، سولفات پتاسیم، نیترات پتاسیم

^{*}به ترتیب دانشجوی پیشین کارشناسی ارشد و دانشیال

^{**} مکاتبه کننده